

# General Philip Kearny School

# Level: Elementary-Middle School • ULCS Code: 5480

## 2023-24 PSES Summary Report

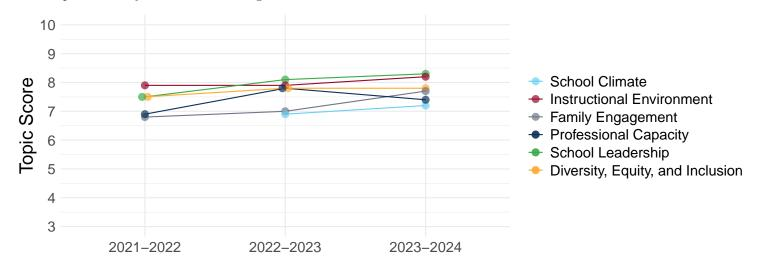
The Office of Research and Evaluation administers the annual **Philly School Experience Survey (PSES)** to District, Charter, and Alternative schools. The survey collects feedback from students, teachers, parents and guardians, school support staff, and school leaders to measure six key topics related to school improvement. For more information about the Philly School Experience Survey, please visit https://www.philasd.org/pses.

Survey Participation							
Student         Teacher         Parent/Guardian         Support Staff							
<b>96%</b>	<b>90%</b>	<b>41%</b>	<b>93%</b>				
+0 %points (YOY)	+5 %points (YOY)	+30 %points (YOY)	+47 %points (YOY)				
Number of Responses:	Number of Responses:	Number of Responses:	Number of Responses:				
121 out of 126	18 out of 20	53 out of 128	25 out of 27				

Only students in grades 3-12 participate in the survey. Charter schools were not eligible for the support staff survey in 2022-23. Data is displayed for each survey group only when there are at least five respondents and the response rate meets a minimum threshold. The minimum response rate is 25% for students, teachers, and support staff and 10% for parents/guardians.

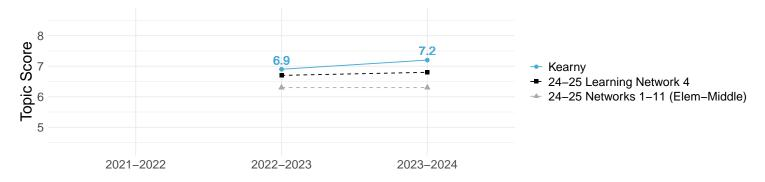
# **Topic Trends Over Time**

The graph below shows trends in the overall topic scores for this school over time. Some topic scores may be missing if response rate thresholds were not met. Schools not serving grades 6 or above do not receive Climate or DEI scores, since these topics include questions only shown to students grades 6 and above.

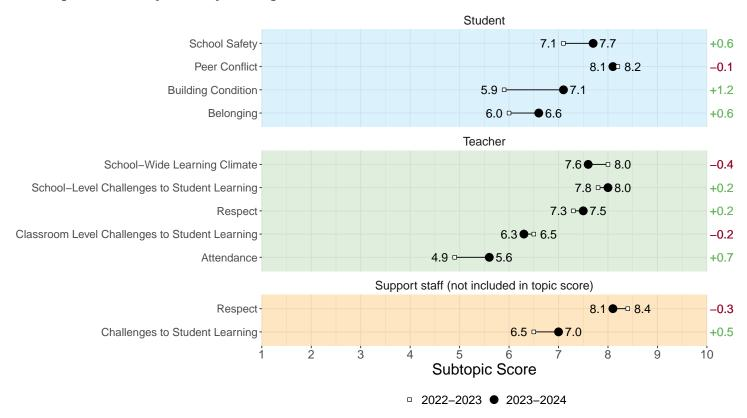


## School Climate: Scores

## Topic Score Trends Compared to Network and All Participating Schools



The School Climate topic score is the average of subtopic scores from the Student and Teacher surveys. Sufficient responses must be available from these respondent groups to generate and display topic scores.



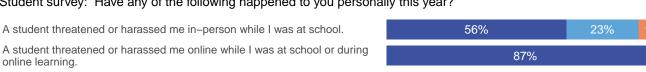
## **General Philip Kearny School**

# School Climate: Key Questions

#### Student survey: How often are these things true?



#### Student survey: Have any of the following happened to you personally this year?

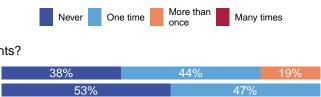


#### Teacher survey: How much do you agree with the following statements?

Teacher morale is high at my school.

Teachers at my school have high expectations for students.

My school has a culture of using data to inform student-level interventions.





65%

#### Teacher survey: To what extent do you consider each of the following factors a challenge to student learning in your school?

Shortage of instructional support staff (e.g., teaching aides and reading	
specialists)	

Shortage of other support staff (e.g., nurses, counselors, and security)

Lack of teacher planning time built into the school day

Lack of support for teaching special education students (i.e., students with IEPs)

Lack of support for teaching English Learners

71%				29%		
88%					12%	
35%	29%			35%		
47%		29%	, D		18%	
53%			35%		12%	
	A slight challenge	A mode challen		A gr chal	eat lenge	

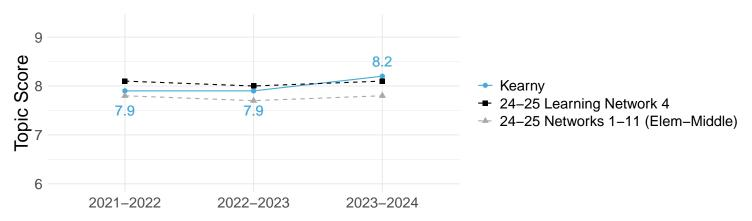
## Support staff survey: To what extent do you consider each of the following factors a challenge to student learning at your school?

Teacher/staff turnover Student absenteeism Student mental health issues School crime/safety

iowing labore a challenge to etadont learning at year conc						
	74%			13%		
38%		33%	17	% 12%		
30%	22%	26%		22%		
38%		38%		21%		
Not a challenge	A slight challenge	A moderate challenge		A great hallenge		

## Instructional Environment: Scores

## Topic Score Trends Compared to Network and All Participating Schools



The Instructional Environment topic score is the average of subtopic scores from the Student and Teacher surveys. Sufficient responses must be available from these respondent groups to generate and display topic scores.

#### Student Supportive Classrooms-7.8 - 8.2 +0.4 Teacher +0.3 Student Engagement-7.9 - 8.2 ż 2 3 8 ģ 4 5 6 10 1 Subtopic Score 2022–2023 • 2023–2024

## **General Philip Kearny School**

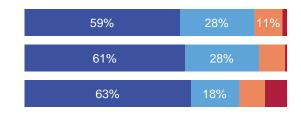
## Instructional Environment: Key Questions

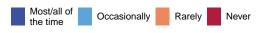
#### Student survey: How often are these things true?

My school meets my learning needs.

My teachers are willing to provide me with extra help if I need it.

There is at least one adult at school I trust.





#### Student survey: How often do the following things happen in your classes?

In my classes we stay busy and do not waste time.

In my classes we learn a lot.

My teachers make sure I understand lessons before teaching something new.

My teachers treat me with respect.

43%	38%		18%
61%		29%	
62%		24%	
68%		19%	11%
Most/all of the time Occa	sionally	Rarely	Never

#### Teacher survey: How often are the following statements true about your classroom?

My students influence decisions regarding learning activities.

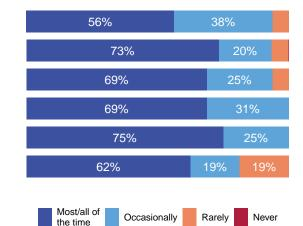
My students are interested in what we do in class.

I call on all of my students, even if they don't volunteer to answer questions.

My students ask me questions when they need help.

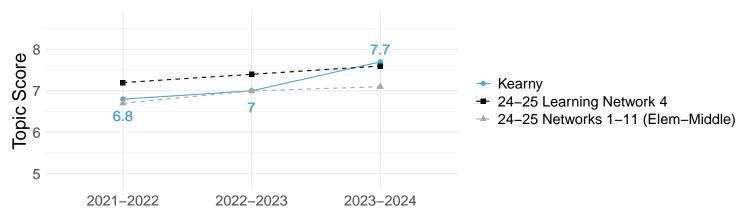
My students complete their assigned work.

My students reflect back on what they have learned.



## Family Engagement: Scores

## Topic Score Trends Compared to Network and All Participating Schools



The Family Engagement topic score is the average of subtopic scores from the Teacher and Parent/Guardian surveys. Sufficient responses must be available from these respondent groups to generate and display topic scores.

#### Teacher Teacher Outreach to Parents/Guardians +0.86.4 -----Parent/Guardian School-Family Relationships -+1Parent/Guardian Involvement -6.4 • • 6.6 -0.2 Communicating with Families -●8.8 +1.37.5 ----2 3 4 5 6 ż 8 ģ 10 1 Subtopic Score □ 2022–2023 ● 2023–2024

#### General Philip Kearny School

## Family Engagement: Key Questions

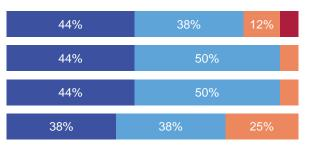
#### Teacher survey: During this academic year, how often did you do the following for a typical student?

Send emails, newsletters, or notes home telling parents and guardians what they have been learning and doing in class

Contact their parents and guardians about their achievements and successes

Contact their parents and guardians when they are struggling academically

Suggest activities that their parents and guardians can do to complement activities in the classroom





#### Parent and Guardian survey: How much do you agree with the following?

School activities are scheduled at times that I can attend.

I feel welcome in my child's school.

My child's school communicates with me in a manner that is clear and timely.

My child's school communicates with me in a language I understand.

My child's school gives me information about how I can help my child be successful in school.

My child's school lets me know about meetings, special school events, and family education opportunities.

I know how to contact my child's teacher(s).

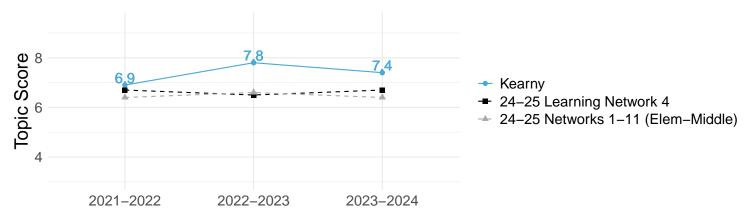
I am satisfied with the response I get when I contact my child's school with questions or concerns.

42%	46%	
73%		22%
69%		31%
69%		31%
73%		24%
67%		33%
73%		27%
64%		34%

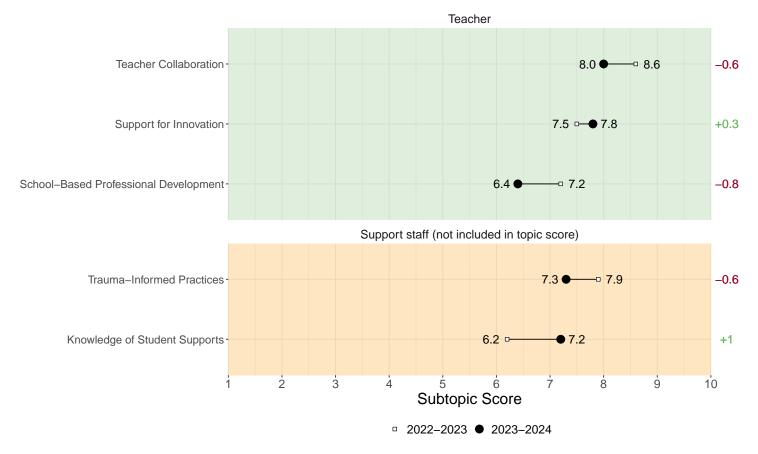


## **Professional Capacity: Scores**

## Topic Score Trends Compared to Network and All Participating Schools



The Professional Capacity topic score is the average of subtopic scores from the Teacher survey. Sufficient responses must be available from these respondent groups to generate and display topic scores.



#### **General Philip Kearny School**

Strongly

disagree

Disagree

Agree

Often Sometimes Rarely Never

Strongly

agree

## **Professional Capacity: Key Questions**

#### Teacher survey: How much do you agree with the following statements?

 I am expected to continually learn and seek out new ideas.
 47%
 53%

 I am free to be creative in the teaching methods and strategies I use in my practice.
 27%
 67%

#### Teacher survey: How often, if at all, do groups of teacher(s) at your school meet to address the following topics?

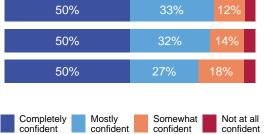
Effective instructional strategies	65%		29%
The individual learning needs of students	53%		41%
Coordination of instruction within grade levels	69%	25%	
Coordination of instruction across grade levels	35% 41%		24%

#### Teacher survey: How much do you agree with the following about school-based professional development?

Teacher input is taken into consideration when planning school professional development.	18%	47%	3	5%
Teachers' backgrounds, experience levels, and learning needs are considered when planning school professional development.	18%	47%	3	5%
In my school, teachers meet during the school day for school professional development (in addition to district-designated PD days).	19%	75%		
	Str	ongly Agree		Strongly disagree
Support staff survey: How confident are you in your ability to do the following?				
Interact with students in a way that does not trigger prior trauma		50%	33%	12%

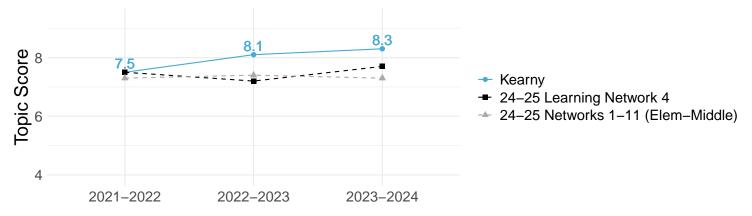
Match students to the appropriate internal (school-based) resources/supports

Match students to the appropriate external resources/supports



## School Leadership: Scores

## Topic Score Trends Compared to Network and All Participating Schools



The School Leadership topic score is the average of subtopic scores from the Teacher and Parent/Guardian surveys. Sufficient responses must be available from these respondent groups to generate and display topic scores.

#### Teacher -0.1 Inclusive Leadership 8.1 🗣 8.2 Expectations and Feedback-8.0 • 8.4 -0.4 Parent/Guardian Inclusive Leadership +0.9 7.8 ------ 8.7 Support staff (not included in topic score) Inclusive Leadership 8.2 • 8.3 -0.1 ż 2 3 ģ 4 5 Ġ 8 10 1 Subtopic Score 2022-2023 • 2023-2024

## General Philip Kearny School

## School Leadership: Key Questions

## Teacher survey: My principal/school leader...

Sets high standards for student learning.

Is committed to shared decision-making.

Sets clear expectations for teachers.

Encourages students to be involved in the school community. Provides me with constructive feedback based on formal or informal observation(s) of my teaching.

47%	53%			
50%	44%			
47%	47%			
53%	41%			
47%	41%			



Parent and Guardian survey: How much do you agree with the following? The principal or school leader...

 has a clear mission for the school.
 64%
 36%

 works to create a sense of community in the school.
 60%
 35%

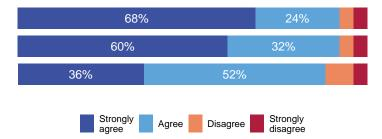
 Strongly agree
 Disagree
 Strongly disagree

#### Support staff survey: The principal/school leader at my school...

works to create a sense of community in this school.

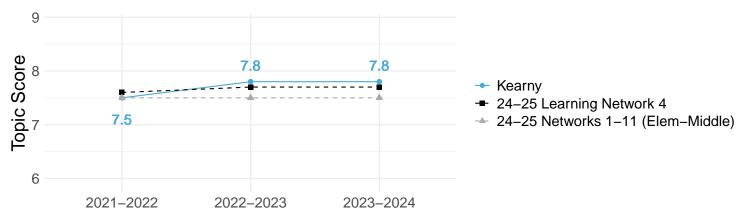
promotes parent/guardian involvement in the school.

creates buy-in among faculty and staff.

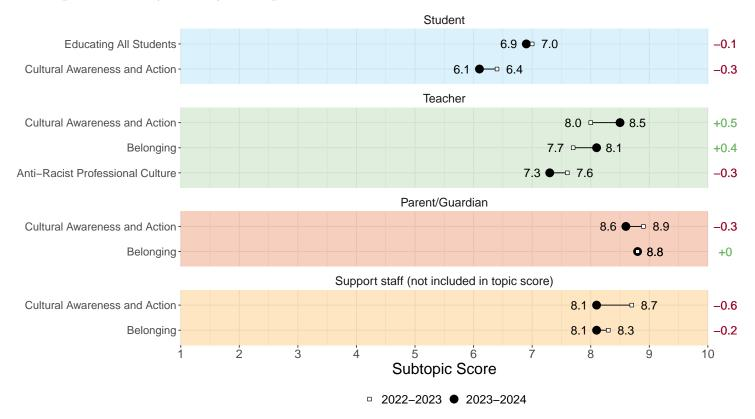


## Diversity, Equity, and Inclusion: Scores

## Topic Score Trends Compared to Network and All Participating Schools



The Diversity, Equity, and Inclusion topic score is the average of subtopic scores from the Student, Teacher, and Parent/Guardian surveys. Sufficient responses must be available from these respondent groups to generate and display topic scores. Student survey questions in this topic are only for grades 6-12, which means student response data is unavailable for schools serving only grades K-5.



## General Philip Kearny School

# Diversity, Equity, and Inclusion: Key Questions

#### Student survey: How often do the following things happen?

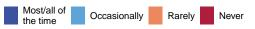
Students at my school treat people from different races, ethnicities, or cultures fairly.

Adults at my school treat people from different races, ethnicities, or cultures fairly.

Teachers encourage me to learn about people from different races, ethnicities, or cultures.

When there are major news events related to race, adults at my school talk about them with students.

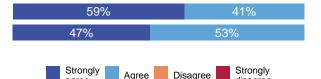




## Teacher survey: How much do you agree or disagree with the following?

Leaders at this school work to advance student equity.

I am comfortable discussing race-related topics with my students. When a sensitive issue of diversity arises in class, I can implement strategies to appropriately address the situation.



47%

disagree

41%

agree

## Parent and Guardian survey: How often do the following happen?

Adults at my child's school treat people from different races, ethnicities, or cultures fairly.

At school, my child learns about people from different races, ethnicities, or cultures.

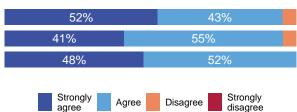
# 82% 10% 77% 14%



## Support staff survey: How much do you agree or disagree with the following?

I feel connected to other adults at my school.

I am comfortable discussing race-related topics with my colleagues. When a sensitive issue of diversity arises at school, I can implement strategies to appropriately address the situation.



# Technical Notes

tinyurl.com/2024PSESnotes



## Feedback Form

tinyurl.com/2024PSESfeedbacksurvey

